

Challenges of caring for people with alcohol dependence admitted to acute care in hospitals.

Dr Thomas Phillips RMN MSc PhD
Professor of Nursing (Addictions)
University of Hull
& Hull University Teaching Hospitals NHS Trust

Uganda Alcohol Policy Conference Wednesday, 23rd November 2022



Conflicts of Interests

Personal:

- Additional Hours payments from Hull University Hospitals Teaching NHS Trust related to supporting the Alcohol Care Team
- University of Hull receives funding from NIHR Y&H CRN Specialty Lead for Mental Health
- Co-Lead NIHR HS&DR funded project (ProACTIVE) evaluating the impact of Alcohol Care Teams in England
- Visiting appointment at IOPPN, King's College London

Member of the following expert groups:

UK Alcohol Clinical Guideline, ACT National Working Group, NICE QS, RCPsych Faculty Exec



Acknowledgements

 Members of the Alcohol Care Team Clinical Competency Consensus Panel

University of Hull

Dr Chao Huang & Amy Porter

University of Kent

Prof Simon Coulton

IOPPN, King's College London

Prof Colin Drummond & Dr Emmert Roberts

University of Southampton

• Prof Julia Sinclair

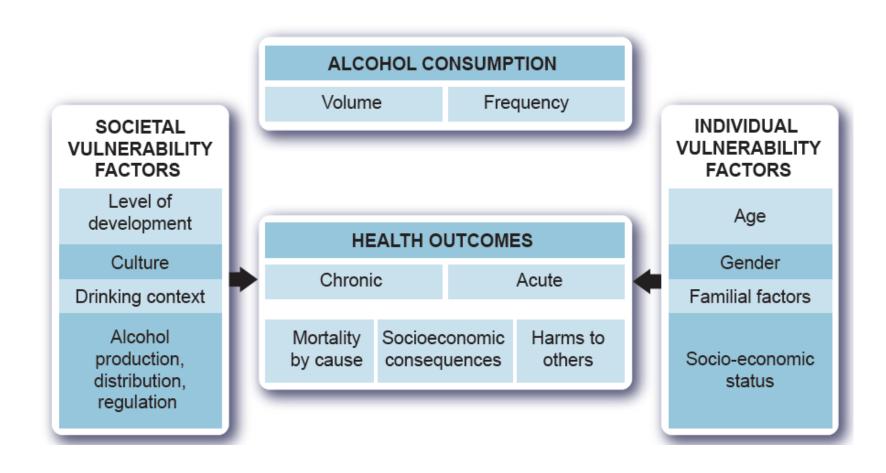


Background

- Every UK Government Alcohol Strategy has targeted a reduction in alcohol-related hospital admissions (2004, 2008, 2012)
 - Department of Health, Reducing Alcohol Admissions Team
- Recognition that specialist alcohol treatment is an effective policy strategy associated with reductions in liver morbidity, mortality and hospital admissions
- Prevalence of those in need of treatment interventions has remained relatively static over the last decade
- Limited access to specialist treatment (12-15%): concerns the in-need population are not able to receive the care and support they need
- Access to treatment further restricted by government policy introduction of Health Social Care Act 2012 – closure of inpatient units -
- Recognised non- specialist hospital admissions ~500k in 2003/4 to 1,260k in 2018/19

Conceptual model of harm (WHO, 2014)

Complex interaction between the individual, social, cultural and biological factors



Public Health Surveillance

- National Prevalence Estimates General Household Survey Adult Psychiatric Morbidity Survey (Includes; AUDIT (Saunders et al, 1993) SADQ (Stockwell, 1983)
 - In need population 3.1% Harmful/dependent drinker 600,000 -1 million
- National Drug Alcohol Treatment Monitoring System (NDTMS) England
 - Severity of use DDD
 - Treatment contact
 - Treatment type
 - 75,000 80,000 per annum
- Hospital admission Routine hospital diagnostic codes
- 1.26 million alcohol related hospital admissions

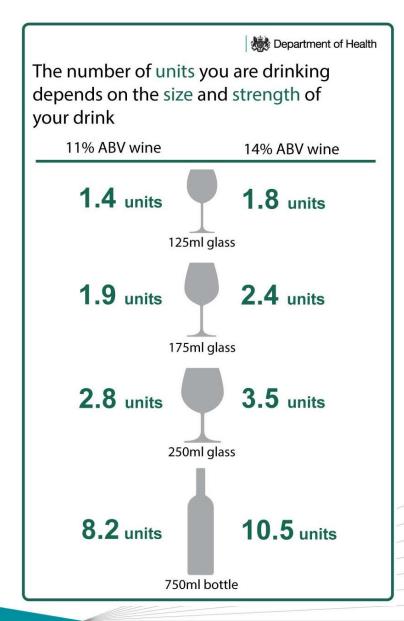
- Alcohol treatment system needs to be; accessible, efficient & well resourced
- Health service use individual and behavioural factors:
 - Individual's characteristics
 - Attitudes about health services
 - Ability to access care
 - Perceived and assessed need
- Unmet demand for treatment in one part of the system increases demand in another

(Babor, 2008; Rush & Urbanoski, 2019; Smart & Mann, 2000; Rautiainen 2019; Andersen, 1995; Ritter, 2019)



WHO drinking risk levels

	MALES UK units	FEMALES UK units			
Risk levels of drinking					
Low risk	Up to 5	Up to 2.5			
Medium risk	>5 – 7.5	>2.5 - 5			
High risk	>7.5 – 12.5	>5 - 7.5			
Very high risk	>12.5	>7.5			
Risk on a single drinking day					
Low risk	Up to 5	Up to 2.5			
Medium risk	>5 – 7.5	>2.5 - 5			
High risk	>7.5	>5			

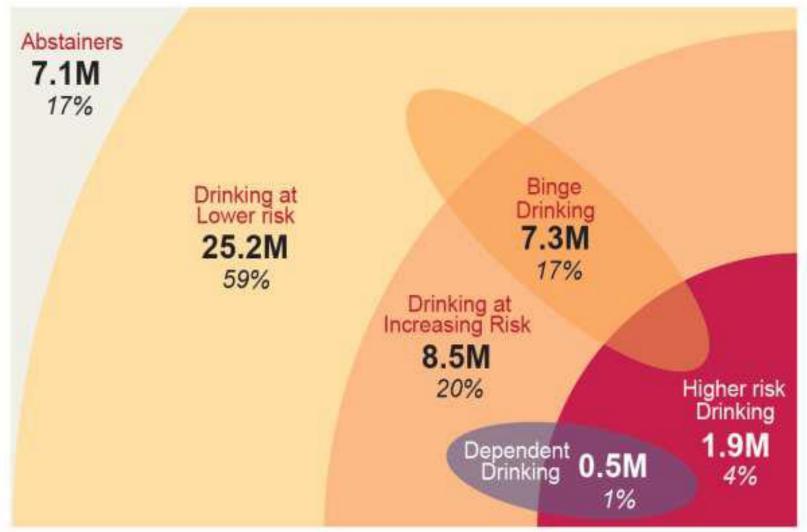


Risk of health harms by daily alcohol consumption (units). Drummond et al (2018)





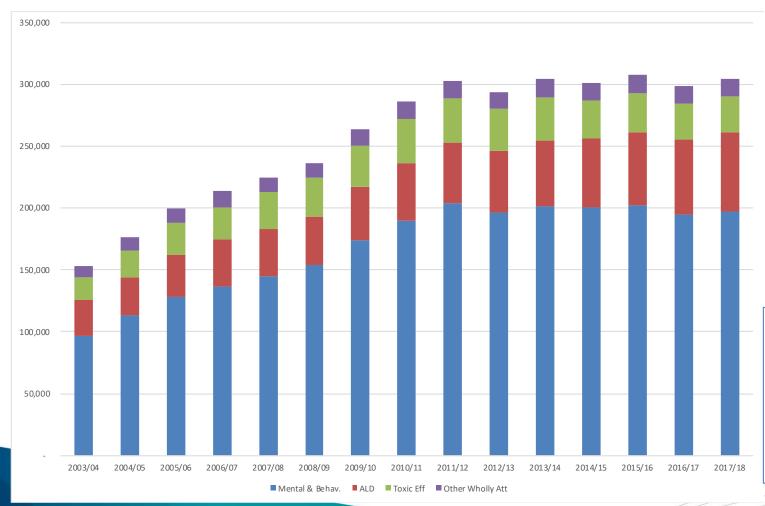
Who is the population?



But hospital prevalence <10 x higher



Wholly Alcohol-related admissions 2003-2018 (PHE, 2019)



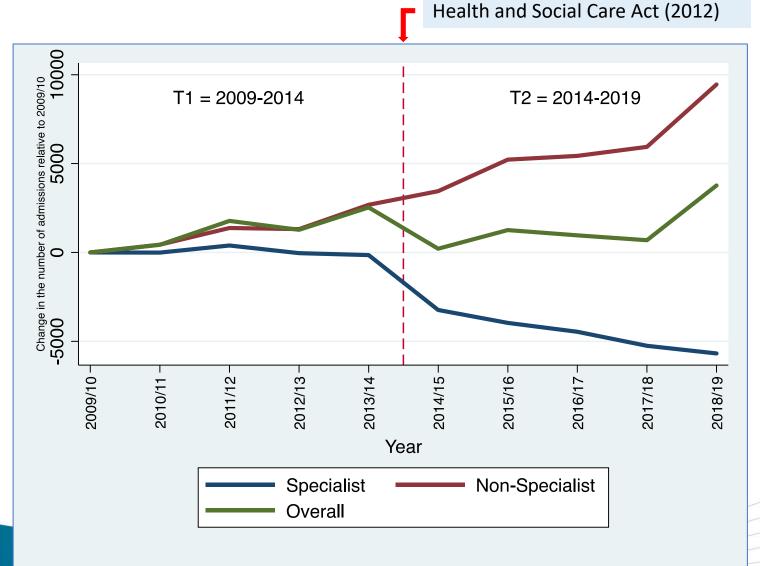
Total Admissions: 300k

- 21% = K70 ALD
- 66% = F10 Men. Bev. ETOH
 - Acute Intox. 20%
 - Harmful drinking 38%
 - Dependence 42%





Annual changes in the number of alcohol withdrawal admissions by care setting relative to 2009/10 (Phillips et al, 2020)



Specialist admissions reduced by 45.5% between T1 & T2 (p=0.01)

Non-specialist admission increased by 43.8% between T1 & T2 (p=0.01)

Negative correlation (r= - 0.93, p=0.01) strong evidence of association

Alcohol Alcohol, agaa086, https://doi.org/10.1093/alcalc/agaa086


The content of this slide may be subject to copyright: please see the slide notes for details.

Alcohol Harm: Increasing priority

• NHS Plan - Prevention Programme: Over the next five years, those hospitals with the highest rate of alcohol dependence-related admissions will be supported to fully establish ACTs

- 10 million people drinking hazardous levels
- Alcohol costs the NHS £3.5bn per annum
- Currently, 1.26million alcohol-related hospital admissions
- Average age of death: alcohol-specific causes 54.3 years

(DH, 2013; Burton et al, 2016)







Alcohol Care Team


A multi-disciplinary ACT, 7 days/week based within Acute Hospital to provide packages of care that include:

- Screening and brief interventions
- carrying out comprehensive alcohol assessment
- specialist contribution to nursing and medical care planning
- management of medically-assisted alcohol withdrawal
- provision of psychosocial interventions
- planning safe discharge, including referral to community services
- clinical leadership by a senior clinician with dedicated time for the team
- provision of trust wide education and training in relation to alcohol.









CE CG 115	Harmful Drinking	Alcohol Dependence		
		Moderate	Severe	Complex
	AUDIT 16-19		AUDIT 20 or more	e
Initial assessment	✓	✓	~	V
Comprehensive assessment		~	~	✓
Psychological intervention	✓	✓	✓	~
Care coordination	✓	✓	✓	V
Community detox		✓		
Inpatient detox			✓	V
Relapse medication		✓	✓	~
Aftercare		✓	✓	~
Case management			✓	✓
Res. rehab				
Prevent Wernicke's	✓	✓	✓	V
Mutual aid	✓	✓	✓	V
Families & carers	✓	✓	✓	✓
Families & carers	✓	~	~	✓

Setting	Specialist Inpatient (AW) N=2,682	Non-specialist Inpatient (AW) N=19,588	ACT (AUD inc. AW) N=141				
Author	Eastwood et al (2018)	Phillips et al (2022)	Chambers et al (2021)				
Data source:	NDTMS, 2014	HES-APC, 2017/18	Observational, 2016/17				
Characteristics:							
Male	66.8%	73%	70.9%				
Age (mean years)	47 yrs.	49.7 yrs.	50.8 yrs.				
Black or minority ethnic group	11.7%	7.5%	5%				
Housing	'Problem': 13.5%	'NFA': 2.3%	-				
Alcohol consumption	80% DDD 16 units or more	-	Mean DDD 20 units				
Clinical Comorbidity (mean):	-	Charlson Index: 4.1	HADS: 20.5				
No previous alcohol treatment	45.6%	-	52.5%				
Prior Community Tx. Engage.	57% (62 days)	-	18.4%				
Admission:							
Planned/Elective Admission	100%	2.7%	-				
Emergency Admission	-	97.3%	-				
Inpatient Treatment Journey	Treatment plan: 6 weeks	Median: 3 days (IQR 1-8)	Median: 7 days (IQR 4-19)				
(Duration)	(Inc. 1 week MAAW)						
Outcomes:							
Engage: Follow Community Tx	61%	-	40%				
Engage: Recovery Support	70%	-	43%				
Readmission: 30-day	-	20.4%	-				
Readmission: 6-months	-	52.0%	-				
Planned Follow-Up:	57% of patients successfully	-	46% of patients had improved				
	completed treatment within 12 mths		drinking outcomes at 6 mths				



Evaluating Alcohol Care Teams in England



Funding and Awards

Research Award

Programme of Research for Alcohol Care Teams: Impact, Value and Effectiveness (ProACTIVE)

Plain English Summary:

Alcohol causes over 60 different physical, and mental health conditions. In England, more people are being admitted to hospital and dying from alcohol-related disease than ever before. We know much a specialist addiction services, but much less is known about the 1 in 10 people admitted to acute hospitals who are also AD, but not necessarily seeking treatment. As patients may come into hospital for a missing opportunities to help empower them to make changes needed to improve their health. Alcohol Care Teams (ACT) have gradually developed in response to local need, but all in different ways. As Read more

Abstract:

Read more >

Alcohol-related hospital admissions continue to rise, with estimates that 10% of patients admitted to acute hospitals may be alcohol dependent. Yet, there remains considerable variation in provision of understanding their clinical effectiveness. The NHS long-term plan has invested to 'optimise' ACT through the development of existing services and the establishment of new teams in 25% of hospitals in multi-disciplinary, integrated, mixed-methods study designed to evaluate the impact of ACT at macro (policy), meso (health system) and micro (patient) level. It will identify the 'optimal' models of ACT, d







Proactive Team

Julia Sinclair - Southampton Tom Phillips - Hull

Co-apps

Judith Cohen - Hull Trials Unit Paul Kefford - Public Co-app Krysia Canvin - Keele Colin Angus - Sheffield Simon Coulton - Kent Amy O'Donnell - Newcastle Nicky Kalk - SLaM NHS Trust Eileen Kaner - Newcastle Colin Drummond - KCL























UNIVERSITY Programme Structure – Integrated Mixed Methods

ProACTIVE has four interconnected work packages (WP):

WP1. Defining Alcohol Care Teams

WP1a: Comprehensive survey of national database of ACT provision in England

WP1b: Define the range of components of care, and agree a taxonomy for ACT interventions – Delphi study

WP1c: Explore the reliability and linkage of nationally available data

WP2: Examining the impact of Alcohol Care Teams

WP2a: quasi-experimental naturalistic effectiveness study of three 'optimal' ACTs and three 'minimal'/no ACT sites, following-up patients for six months (using propensity score matching to identify a matched control group).

WP2b: Re-admission rates, length of stay etc will be assessed by an interrupted time series analysis using nationally available data.

WP2c: cost-effectiveness of ACT at both meso and micro levels.

WP3: A qualitative evaluation of ACTs, using an organisational ethnographic case study design enabling development of 4 case studies by triangulation of:

multiple data sources (documentary analysis, observation, interviews) perspectives (decision-makers, clinical staff, patients

WP4: Data integration, dissemination and recommendations for future policy and practice using the 'Context' and Implementation of Complex Interventions' framework, and co-production with stakeholders to generate guiding principles, and toolkit for best practice for ACTs

UNIVERSITY Conclusions

- Historic underinvestment in alcohol treatment
- Complex, high-need service users present to non-specialist settings often ill-equipped or resourced
- Competencies provide a template for clinical practice and the development of multidisciplinary ACTs
- Training and CPD for Alcohol Care Teams to be developed
- Health service and delivery research impact and outcome of ACTs:
 - Effective training strategies for ACTs and Hospital Staff
 - Technology to support and guide withdrawal management
 - Transfer to ambulatory withdrawal programmes
 - Effective psychological interventions
 - Effectiveness of collaborative models of care

掌**⊚**堂∳**№** UNIVERSITY OF HULL

> thomas.phillips@hull.ac.uk www.hull.ac.uk/thomasphillips @drtsphillips

